

www.vishay.com

Vishay Dale

Metal Film Resistors, Axial, Military/Established Reliability, MIL-PRF-55182 Qualified, Precision, Type RNC, Characteristics J, H, K



FEATURES

- Meets requirements of MIL-PRF-55182
- Very low noise (-40 dB)
- Verified failure rate (contact factory for current level)
- 100 % stabilization and screening tests. Group A testing, if desired, to customer requirements
- · Controlled temperature coefficient
- Epoxy coating provides superior moisture protection
- Standard lead on RNC product is solderable and weldable
- Traceability of materials and processing
- · Monthly acceptance testing
- Vishay Dale has complete capability to develop specific reliability programs designed to customer requirements
- Extensive stocking program at distributors and factory on RNC50, RNC55, RNC60 and RNC65
- For MIL-PRF-55182 characteristics E and C product, see Vishay Angstrohm's HDN (Military RNR/RNN) datasheet (www.vishay.com/doc?66001)

STANDARD ELECTRICAL SPECIFICATIONS									
GLOBAL MODEL	MIL-PRF-55182 STYLE	MIL SPEC. SHEET	POWER RATING P ₇₀ °C W	POWER RATING P _{125°C} W	TOLERANCE (4) ± %	MAXIMUM WORKING VOLTAGE (2) V	RESISTANCE RANGE Ω	TEMPERATURE COEFFICIENT ± ppm/°C	LIFE FAILURE RATE (1)
ERC50, ERC5031 ⁽³⁾	RNC50, RNR50	07	0.10	0.05	0.1, 0.5, 1	200	10 to 796K	100 (K), 50 (H), 25 (J)	M, P, R, S
ERC55, ERC5565 ⁽³⁾	RNC55, RNR55	01	0.125	0.10	0.1, 0.5, 1	200	10 to 2M	100 (K), 50 (H), 25 (J)	M, P, R, S
ERC55200, ERC55201 ⁽³⁾	RNC60, RNR60	03	0.25	0.125	0.1, 0.5, 1	250	10 to 2M	100 (K), 50 (H), 25 (J)	M, P, R, S
ERC55201 (9)							2.01M to 3.01M	100 (K), 50 (H), 25 (J)	М
ERC65, ERC6565 ⁽³⁾	RNC65, RNR65	05	0.50	0.25	0.1, 0.5, 1	300	10 to 3.01M	100 (K), 50 (H), 25 (J)	M, P, R
ERC70 ERC704 ⁽³⁾	RNC70, RNR70	06	0.75	0.50	0.1, 0.5, 1	350	10 to 3.01M	100 (K), 50 (H), 25 (J)	M, P, R

Notes


- (1) Consult factory for current QPL failure rates.
- ⁽²⁾ Continuous working voltage shall be $\sqrt{P \times R}$ or maximum working voltage, whichever is less.
- (3) Hot solder dipped leads.
- (4) Tolerance of ± 0.1 % is not applicable to characteristics K.

TECHNICAL SPECIFICATIONS			
PARAMETER	UNIT	CONDITION	
Voltage Coefficient, max.	ppm/V	5/V when measured between 10 % and full rated voltage	
Dielectric Strength	V_{AC}	RNC50, RNC55 and RNC60 = 450; RNC65 and RNC70 = 900	
Insulations Resistance	Ω	≥ 10 ¹¹ dry; ≥ 10 ⁹ after moisture test	
Operating Temperature Range	°C	-65 to +175	
Terminal Strength	lb	2 lb pull test on RNC50, RNC55, RNC60 and RNC65; 4.5 lb pull test on RNC70	
Solderability		Continuous satisfactory coverage when tested in accordance with MIL-STD-202, method 208	
Weight	g	RNC50 = 0.11; RNC55 = 0.35; RNC60 = 0.35; RNC65 = 0.84; RNC70 = 1.06	

Revision: 06-Jul-2021 1 Document Number: 31025

www.vishay.com

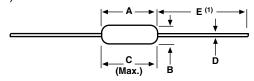
Vishay Dale



Note

• For additional information on packaging, refer to the Through Hole Resistor Packaging document (www.vishav.com/doc?31544)

DIMENSIONS in inches (millimeters)



Note

(1) Lead length for product in bulk pack. For product supplied in tape and reel, the actual lead length would be based on the body size, tape spacing, and lead trim

VISHAY DALE MODEL	MIL-PRF-55182 STYLE	Α	В	C (MAX.)	D	E
ERC50	RNC50,	0.150 ± 0.020	0.070 ± 0.010	0.187	0.016 ± 0.002	1.25 ± 0.266
	RNR50	(3.81 ± 0.51)	(1.78 ± 0.25)	(4.75)	(0.41 ± 0.05)	(31.75 ± 6.76)
ERC55	RNC55,	0.250 + 0.031 - 0.046	0.094 ± 0.012	0.379	0.025 ± 0.002	1.50 ± 0.125
	RNR55	(6.35 + 0.79 - 1.17)	(2.39 ± 0.30)	(9.62)	(0.64 ± 0.05)	(38.1 ± 3.18)
ERC55200	RNC60,	0.280 ± 0.020	0.097 ± 0.012	0.350	0.025 ± 0.002	1.50 ± 0.125
	RNR60	(7.11 ± 0.51)	(2.46 ± 0.30)	(8.89)	(0.64 ± 0.05)	(38.1 ± 3.18)
ERC65	RNC65,	0.562 ± 0.031	0.180 ± 0.015	0.687	0.025 ± 0.002	1.50 ± 0.125
	RNR65	(14.27 ± 0.79)	(4.57 ± 0.38)	(17.45)	(0.64 ± 0.05)	(38.1 ± 3.18)
ERC70	RNC70,	0.562 ± 0.031	0.180 ± 0.015	0.687	0.032 ± 0.002	1.50 ± 0.125
	RNR70	(14.27 ± 0.79)	(4.57 ± 0.38)	(17.45)	(0.81 ± 0.05)	(38.1 ± 3.18)

MATERIAL SPECIFICATIONS		
Element	Vacuum-deposited nickel-chrome alloy	
Core	Fire-cleaned high purity ceramic	
Encapsulation	Specially formulated epoxy compound	
Termination	Standard lead material is solder-coated copper. Solderable and weldable per MIL-STD-1276, type C	

POWER RATING

Power ratings are based on the following two conditions: 1. \pm 2.0 % maximum ΔR in 10 000 h load life

2. +175 °C maximum operating temperature

APPLICABLE MIL-SPECIFICATIONS

MIL-PRF-55182:

The ERC series meets the electrical, environmental and dimensional requirements of MIL-PRF-55182.

MIL-R-10509:

MIL-PRF-55182 supersedes MIL-R-10509 on new designs. The ERC series meets or exceeds MIL-R-10509 requirements.

DOCUMENTATION:

Qualification and failure rate verification test data is maintained by Vishay Dale and is available upon request. Lot traceability and identification data is maintained by Vishay Dale for five years.

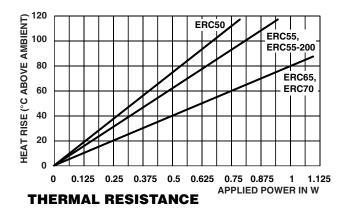
CAGE CODE: 91637

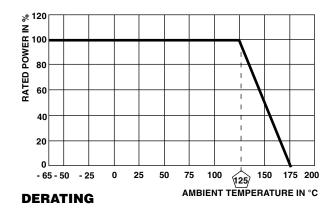


www.vishay.com

Vishay Dale

Vishay Dale ERC resistors have an operating temperature range of -65 °C to +175 °C. They must be derated according to the following curve:





MARKING (per MIL-PRF-55182)

Characteristics: K = 100 ppm, H = 50 ppm, J = 25 ppm

Tolerance: F = 1 %, D = 0.5 %, B = 0.1 % Value = three significant figures and multiplier

J = JAN (Joint Army - Navy) brand

RNC/RNR50, 55 (4 lines) RNC/RNR60, 65, 70 (5 lines)

D Manufacturer's code 91637 CAGE code
210H 3 digit date code and characteristic RNC60J Style and characteristic

1003 Value 1211FS Value, tolerance, and failure rate

FSCJ Tolerance, failure rate, lead material and JAN 1209A Production lot code



Legal Disclaimer Notice

Vishay

Disclaimer

ALL PRODUCT, PRODUCT SPECIFICATIONS AND DATA ARE SUBJECT TO CHANGE WITHOUT NOTICE TO IMPROVE RELIABILITY, FUNCTION OR DESIGN OR OTHERWISE.

Vishay Intertechnology, Inc., its affiliates, agents, and employees, and all persons acting on its or their behalf (collectively, "Vishay"), disclaim any and all liability for any errors, inaccuracies or incompleteness contained in any datasheet or in any other disclosure relating to any product.

Vishay makes no warranty, representation or guarantee regarding the suitability of the products for any particular purpose or the continuing production of any product. To the maximum extent permitted by applicable law, Vishay disclaims (i) any and all liability arising out of the application or use of any product, (ii) any and all liability, including without limitation special, consequential or incidental damages, and (iii) any and all implied warranties, including warranties of fitness for particular purpose, non-infringement and merchantability.

Statements regarding the suitability of products for certain types of applications are based on Vishay's knowledge of typical requirements that are often placed on Vishay products in generic applications. Such statements are not binding statements about the suitability of products for a particular application. It is the customer's responsibility to validate that a particular product with the properties described in the product specification is suitable for use in a particular application. Parameters provided in datasheets and / or specifications may vary in different applications and performance may vary over time. All operating parameters, including typical parameters, must be validated for each customer application by the customer's technical experts. Product specifications do not expand or otherwise modify Vishay's terms and conditions of purchase, including but not limited to the warranty expressed therein.

Hyperlinks included in this datasheet may direct users to third-party websites. These links are provided as a convenience and for informational purposes only. Inclusion of these hyperlinks does not constitute an endorsement or an approval by Vishay of any of the products, services or opinions of the corporation, organization or individual associated with the third-party website. Vishay disclaims any and all liability and bears no responsibility for the accuracy, legality or content of the third-party website or for that of subsequent links.

Vishay products are not designed for use in life-saving or life-sustaining applications or any application in which the failure of the Vishay product could result in personal injury or death unless specifically qualified in writing by Vishay. Customers using or selling Vishay products not expressly indicated for use in such applications do so at their own risk. Please contact authorized Vishay personnel to obtain written terms and conditions regarding products designed for such applications.

No license, express or implied, by estoppel or otherwise, to any intellectual property rights is granted by this document or by any conduct of Vishay. Product names and markings noted herein may be trademarks of their respective owners.